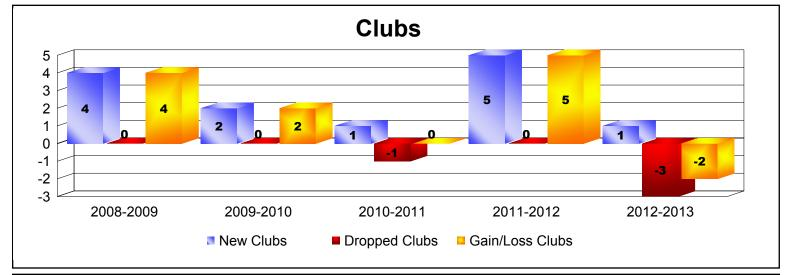
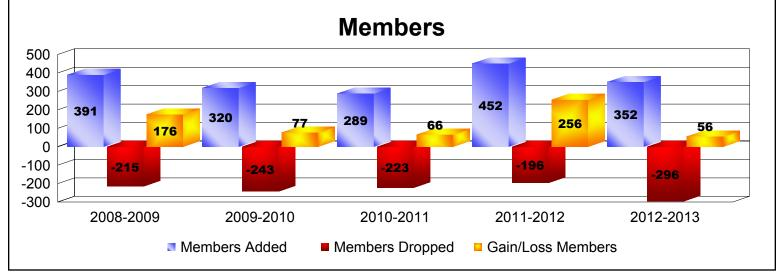
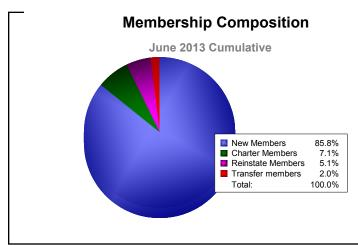
District LC 8

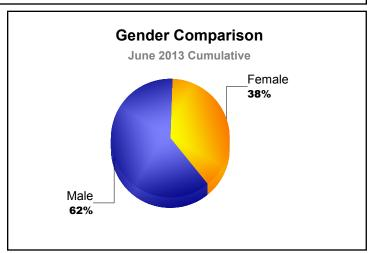
As of June 2013 Cumulative

Year	New Clubs	Dropped Clubs	Gain/ Loss Clubs	New Members	Charter Members	Reinstate Members	Transfer Members	Total Member Added	Total Members Dropped	Gain/ Loss Members
2008-2009	4	0	4	290	96	4	1	391	-215	176
2009-2010	2	0	2	267	42	10	1	320	-243	77
2010-2011	1	-1	0	240	35	8	6	289	-223	66
2011-2012	5	0	5	312	127	13	0	452	-196	256
2012-2013	1	-3	-2	302	25	18	7	352	-296	56
Average	3	-1	2	282	65	11	3	361	-235	126









MBR0065 Page 1 of 1 9/12/2013 11:21:51AM